# Genie® GS™-1432m & GS-1932m

## **Specifications**

Models	GS-1432m		GS-1932m	
Measurements	US	Metric	US	Metric
Working height max indoor <sup>(1)</sup>	20 ft 1 in	6.30 m	24ft 2in	7.55 m
Working height max outdoor <sup>(1)</sup>	18 ft	5.66 m	21 ft	6.57 m
Platform height max indoor	14 ft 1 in	4.30 m	18ft 3in	5.55 m
Platform height max outdoor	12ft	3.66 m	15 ft	4.57 m
B Platform height - stowed	2ft 6in	0.77 m	2ft 10in	0.87 m
Platform length - outside	4ft 7in	1.40 m	4ft 7in	1.40 m
Platform length - outside, extended	6ft 7in	2.00 m	6ft 7in	2.00 m
Slide-out platform extension deck - length	2ft	0.60 m	2ft	0.60 m
D Platform width - outside	2 ft 6.5 in	0.78 m	2 ft 6.5 in	0.78 m
Guardrail height	3ft 7in	1.10 m	3 ft 7 in	1.10 m
Toeboard height	6 in	15 cm	6 in	15 cm
Machine Height - stowed (fixed rails)	6ft 2in	1.88 m	6ft 5in	1.97 m
Dength machine - stowed	4ft 7in	1.40 m	4ft 7in	1.40 m
Dength machine - stowed, extended	6ft 7in	2.00 m	6ft 7in	2.00 m
(i) Width	32 in	0.81 m	32 in	0.81 m
<ul><li>Wheelbase</li></ul>	3ft 8in	1.12 m	3ft 8in	1.12 m
Ground clearance (center) - pothole guards retracted	2.8 in	7 cm	2.8 in	7 cm
Ground clearance - pothole guards deployed	0.75 in	1.90 cm	0.75 in	1.90 cm

# **Productivity**

. roudourney					
Max. platform occupancy (in/out)	2	2/1		2/1	
Lift capacity	500 lb	227 kg	500 lb	227 kg	
Lift capacity - extension deck extended	250 lb	113 kg	250 lb	113 kg	
Max. platform drive height	14ft 1 in	4.30 m	18ft 2in	5.55 m	
Drive speed - stowed	2.5 mph	4.0 km/h	2.5 mph	4.0 km/h	
Drive speed - raised	0.5 mph	0.8 km/h	0.5 mph	0.8 km/h	
Gradeability - stowed(2)	25 %	25 %/14°		25 %/14°	
Turning radius - inside/outside	0/4 ft 6 in	0/1.37 m	0/4ft 6in	0/1.37 m	
Lifting speed - raise/lower	19/2	19/20 sec		26/20 sec	
Tilt sensor activation (front to back/side to side)	3°/	3°/1.5°		3°/1.5°	
Tires - solid non-marking	10×3 in	25.4×7.62 cm	10×3 in	25.4×7.62 cm	

#### **Power**

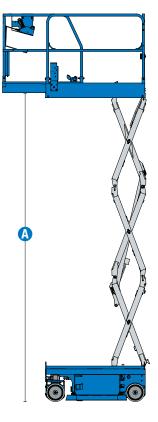
Power	24V DC (2×12V 115Ah)		24V DC (2×12V 115Ah)		
Hydraulic tank capacity (E-Drive)	1.5 gal	5.7L	1.5 gal	5.7 L	

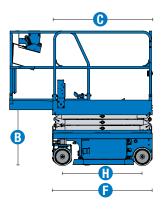
### Weight(3) and Floor Loading(4)

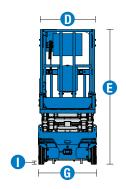
Weight	1,985 lb	900 kg	2,600 lb	1,179 kg
Weight max. (adding all possible options)	2,064 lb	936 kg	2,680 lb	1,216 kg
Tire load max.	937 lb	425 kg	1257 lb	570 kg
Tire contact pressure	143 psi	988 kPa	164 psi	1,133 kPa
Occupied floor pressure	203 psf	9.73 kPa	254 psf	12.14 kPa

#### **Sound and Vibration Levels**

Sound Pressure level (ground workstation)	< 70 dBA		< 70 dBA	
Sound Pressure level (platform workstation)	< 70 dBA		< 70 dBA	
Vibrations	< 8 ft 2 in/s <sup>2</sup>	$< 2.5  \text{m/s}^2$	< 8 ft 2 in/s <sup>2</sup>	$< 2.5  \text{m/s}^2$







<sup>(4)</sup> Floor loading information is approximate and may vary depending on options and machine configurations. It should be used only with adequate safety factors.



<sup>(1)</sup> The metric equivalent of working height adds 2 m to platform height. US adds 6 ft to platform height.

<sup>(2)</sup> Gradeability applies to driving on slopes and may vary depending on options and machine configurations. See operator's manual for details regarding slope ratings.(3) Weight refers to standard configuration and may vary depending on options and/or country standards.

Electric Slab Scissor Lifts ANSI A92.20, CSA B354.6

# Genie® GS™-1432m & GS-1932m

#### **SKU:** Standard Model

• GS1432M1AE0001: GS-1432m, E-Drive

• GS1932M1AE0001: GS-1932m, E-Drive

**SKU:** Standard Model

\* Build to Order

Standard FLA flooded lead acid batteries  AGM Maintenance-free batteries  Drive cut-out while charging  Power Inverter  Rear recessed charger receptacle  Xtra Height (XH) Full Height Outdoor (GS-1932m)  Fixed rails, Half-height swing gate  Slide out extension deck  Air line to platform  Automotive-style horn  AC power to platform  Diamond plate platform deck  Dual LED flashing beacons Electric horn  Lanyard attachment points Platform control guard (PCON) Platform load sense system Proportional drive and lift SmartLink dual zone control system  Lift Connect Telematics Lift Connect Telematics Lift Guard White Noise Alarm Lift Tools Spill Guard (E-Drive)  Auxiliary platform lowering Driveable at full height Dual front wheel electric brakes Dual front wheel sealed AC electric drive motors (E-Drive)  Rear fork pockets Solid non-marking tires Tech Pro Link connector Tie-down and lifting points	0p	tion availability S	S+	Bt0
Drive cut-out while charging Power Inverter Rear recessed charger receptacle  Xtra Height (Xth) Full Height Outdoor (GS-1932m) Fixed rails, Half-height swing gate Slide out extension deck Air line to platform Automotive-style horn AC power to platform Descent, tilt and motion alarm Diamond plate platform deck Dual LED flashing beacons Electric horn Lanyard attachment points Platform control guard (PCON) Platform load sense system Proportional drive and lift SmartLink dual zone control system  Lift Connect Telematics Lift Gonnect with Access Manager upgrade Lift Guard White Noise Alarm Lift Tools Spill Guard (E-Drive) Auxiliary platform lowering Driveable at full height Dual front wheel electric brakes Dual front wheel sealed AC electric drive motors (E-Drive) Felectric brake release (E-Drive) On board diagnostic system with battery charge indicator Pethole protection Rear fork pockets Solid non-marking tires Tech Pro Link connector	Power	Standard FLA flooded lead acid batteries	V	· /
Rear recessed charger receptacle  Xtra Height (XH) Full Height Outdoor (GS-1932m) Fixed ralls, Half-height swing gate Slide out extension deck Air line to platform AC power to platform Descent, tilt and motion alarm Diamond plate platform deck Dual LED flashing beacons Electric horn Lanyard attachment points Platform control guard (PCON) Platform load sense system Proportional drive and lift SmartLink dual zone control system  Lift Connect Telematics Lift Connect Telematics Lift Guard White Noise Alarm Lift Tools Spill Guard (E-Drive) Auxiliary platform lowering Driveable at full height Dual front wheel electric brakes Dual front wheel sealed AC electric drive motors (E-Drive) Pothole protection Rear fork pockets Solid non-marking tires Tech Pro Link connector		AGM Maintenance-free batteries	0	0
Rear recessed charger receptacle  Xtra Height (XH) Full Height Outdoor (GS-1932m) Fixed ralls, Half-height swing gate Slide out extension deck Air line to platform AC power to platform Descent, tilt and motion alarm Diamond plate platform deck Dual LED flashing beacons Electric horn Lanyard attachment points Platform control guard (PCON) Platform load sense system Proportional drive and lift SmartLink dual zone control system  Lift Connect Telematics Lift Connect Telematics Lift Guard White Noise Alarm Lift Tools Spill Guard (E-Drive) Auxiliary platform lowering Driveable at full height Dual front wheel electric brakes Dual front wheel sealed AC electric drive motors (E-Drive) Pothole protection Rear fork pockets Solid non-marking tires Tech Pro Link connector		Drive cut-out while charging	0	0
Xtra Height (XH) Full Height Outdoor (GS-1932m)  Fixed rails, Half-height swing gate  Slide out extension deck  Air line to platform  Automotive-style horn  AC power to platform  Descent, tilt and motion alarm  Diamond plate platform deck  Dual LED flashing beacons  Electric horn  Lanyard attachment points  Platform load sense system  Proportional drive and lift  SmartLink dual zone control system  Lift Connect Telematics  Lift Connect with Access Manager upgrade  Lift Guard White Noise Alarm  Lift Tools Spill Guard (E-Drive)  Auxiliary platform lowering  Driveable at full height  Dual front wheel electric brakes  Dual front wheel sealed AC electric drive motors (E-Drive)  Electric brake release (E-Drive)  On board diagnostic system with battery charge indicator  Pothole protection  Rear fork pockets  Solid non-marking tires  Tech Pro Link connector		Power Inverter	0	0
Fixed rails, Half-height swing gate Slide out extension deck Air line to platform Automotive-style horn  AC power to platform Descent, tilt and motion alarm Diamond plate platform deck Dual LED flashing beacons Electric horn Lanyard attachment points Platform control guard (PCON) Platform load sense system Proportional drive and lift SmartLink dual zone control system  Lift Connect Telematics Lift Connect with Access Manager upgrade Lift Guard White Noise Alarm Lift Tools Spill Guard (E-Drive) Driveable at full height Dual front wheel electric brakes Dual front wheel sealed AC electric drive motors (E-Drive) Platfor brake release (E-Drive) On board diagnostic system with battery charge indicator Pethole protection Rear fork pockets Solid non-marking tires Tech Pro Link connector		Rear recessed charger receptacle	V	V
Fixed rails, Half-height swing gate Slide out extension deck Air line to platform Automotive-style horn  AC power to platform Descent, tilt and motion alarm Diamond plate platform deck Dual LED flashing beacons Electric horn Lanyard attachment points Platform control guard (PCON) Platform load sense system Proportional drive and lift SmartLink dual zone control system  Lift Connect Telematics Lift Connect with Access Manager upgrade Lift Guard White Noise Alarm Lift Tools Spill Guard (E-Drive) Driveable at full height Dual front wheel electric brakes Dual front wheel sealed AC electric drive motors (E-Drive) Platfor brake release (E-Drive) On board diagnostic system with battery charge indicator Pethole protection Rear fork pockets Solid non-marking tires Tech Pro Link connector	$\overline{\Box}$	Xtra Height (XH) Full Height Outdoor (GS-1932m)	V	V
Slide out extension deck Air line to platform Automotive-style horn AC power to platform Descent, tilt and motion alarm Diamond plate platform deck Dual LED flashing beacons Electric horn Lanyard attachment points Platform control guard (PCON) Platform load sense system Proportional drive and lift SmartLink dual zone control system  Lift Connect Telematics Lift Guard White Noise Alarm Lift Tools Spill Guard (E-Drive) Auxiliary platform lowering Driveable at full height Dual front wheel electric brakes Dual front wheel sealed AC electric drive motors (E-Drive) Electric brake release (E-Drive) Rear fork pockets Solid non-marking tires Tech Pro Link connector			V	V
Automotive-style horn  AC power to platform  Descent, tilt and motion alarm  Diamond plate platform deck  Dual LED flashing beacons Electric horn  Lanyard attachment points  Platform control guard (PCON)  Platform load sense system  Proportional drive and lift  SmartLink dual zone control system  Lift Connect Telematics  Lift Connect with Access Manager upgrade  Lift Guard White Noise Alarm  Lift Tools Spill Guard (E-Drive)  Auxiliary platform lowering  Driveable at full height  Dual front wheel electric brakes  Dual front wheel sealed AC electric drive motors (E-Drive)  Electric brake release (E-Drive)  On board diagnostic system with battery charge indicator  Pothole protection  Rear fork pockets  Solid non-marking tires  Tech Pro Link connector			V	V
AC power to platform Descent, tilt and motion alarm Diamond plate platform deck Dual LED flashing beacons Electric horn Lanyard attachment points Platform control guard (PCON) Platform load sense system Proportional drive and lift SmartLink dual zone control system  Lift Connect Telematics Lift Connect with Access Manager upgrade Lift Guard White Noise Alarm Lift Tools Spill Guard (E-Drive) Auxiliary platform lowering Driveable at full height Dual front wheel electric brakes Dual front wheel sealed AC electric drive motors (E-Drive) Electric brake release (E-Drive) On board diagnostic system with battery charge indicator Pothole protection Rear fork pockets Solid non-marking tires Tech Pro Link connector		Air line to platform		0
Descent, tilt and motion alarm Diamond plate platform deck Dual LED flashing beacons Electric horn Lanyard attachment points Platform control guard (PCON) Platform load sense system Proportional drive and lift SmartLink dual zone control system  Lift Connect Telematics Lift Connect with Access Manager upgrade Lift Guard White Noise Alarm Lift Tools Spill Guard (E-Drive) Auxiliary platform lowering Driveable at full height Dual front wheel electric brakes Dual front wheel sealed AC electric drive motors (E-Drive) Electric brake release (E-Drive) On board diagnostic system with battery charge indicator Pothole protection Rear fork pockets Solid non-marking tires Tech Pro Link connector		Automotive-style horn	0	0
Electric horn Lanyard attachment points Platform control guard (PCON) Platform load sense system Proportional drive and lift SmartLink dual zone control system  Lift Connect Telematics Lift Connect with Access Manager upgrade Lift Guard White Noise Alarm Lift Tools Spill Guard (E-Drive) Auxiliary platform lowering Driveable at full height Dual front wheel electric brakes Dual front wheel sealed AC electric drive motors (E-Drive) Electric brake release (E-Drive) On board diagnostic system with battery charge indicator Pothole protection Rear fork pockets Solid non-marking tires Tech Pro Link connector	_	AC power to platform	V	V
Electric horn Lanyard attachment points Platform control guard (PCON) Platform load sense system Proportional drive and lift SmartLink dual zone control system  Lift Connect Telematics Lift Connect with Access Manager upgrade Lift Guard White Noise Alarm Lift Tools Spill Guard (E-Drive) Auxiliary platform lowering Driveable at full height Dual front wheel electric brakes Dual front wheel sealed AC electric drive motors (E-Drive) Electric brake release (E-Drive) On board diagnostic system with battery charge indicator Pothole protection Rear fork pockets Solid non-marking tires Tech Pro Link connector	ıπ	Descent, tilt and motion alarm	V	V
Electric horn Lanyard attachment points Platform control guard (PCON) Platform load sense system Proportional drive and lift SmartLink dual zone control system  Lift Connect Telematics Lift Connect with Access Manager upgrade Lift Guard White Noise Alarm Lift Tools Spill Guard (E-Drive) Auxiliary platform lowering Driveable at full height Dual front wheel electric brakes Dual front wheel sealed AC electric drive motors (E-Drive) Electric brake release (E-Drive) On board diagnostic system with battery charge indicator Pothole protection Rear fork pockets Solid non-marking tires Tech Pro Link connector	월	Diamond plate platform deck	V	V
Lanyard attachment points Platform control guard (PCON) Platform load sense system Proportional drive and lift SmartLink dual zone control system  Lift Connect Telematics Lift Connect with Access Manager upgrade Lift Guard White Noise Alarm Lift Tools Spill Guard (E-Drive) Auxiliary platform lowering Driveable at full height Dual front wheel electric brakes Dual front wheel sealed AC electric drive motors (E-Drive) Electric brake release (E-Drive) On board diagnostic system with battery charge indicator Pothole protection Rear fork pockets Solid non-marking tires Tech Pro Link connector	Pa		V	V
Platform control guard (PCON) Platform load sense system Proportional drive and lift SmartLink dual zone control system  Lift Connect Telematics Lift Connect with Access Manager upgrade Lift Guard White Noise Alarm Lift Tools Spill Guard (E-Drive) Auxiliary platform lowering Driveable at full height Dual front wheel electric brakes Dual front wheel sealed AC electric drive motors (E-Drive) In board diagnostic system with battery charge indicator Pothole protection Rear fork pockets Solid non-marking tires Tech Pro Link connector	-		V	
Platform load sense system Proportional drive and lift SmartLink dual zone control system  Lift Connect Telematics Lift Connect with Access Manager upgrade Lift Guard White Noise Alarm Lift Tools Spill Guard (E-Drive) Auxiliary platform lowering Driveable at full height Dual front wheel electric brakes Dual front wheel sealed AC electric drive motors (E-Drive) Electric brake release (E-Drive) On board diagnostic system with battery charge indicator Pothole protection Rear fork pockets Solid non-marking tires Tech Pro Link connector			V	
Proportional drive and lift SmartLink dual zone control system  Lift Connect Telematics Lift Connect with Access Manager upgrade Lift Guard White Noise Alarm Lift Tools Spill Guard (E-Drive) Auxiliary platform lowering Driveable at full height Dual front wheel electric brakes Dual front wheel sealed AC electric drive motors (E-Drive) Electric brake release (E-Drive) On board diagnostic system with battery charge indicator Pothole protection Rear fork pockets Solid non-marking tires Tech Pro Link connector			V	
SmartLink dual zone control system  Lift Connect Telematics Lift Connect with Access Manager upgrade Lift Guard White Noise Alarm Lift Tools Spill Guard (E-Drive) Auxiliary platform lowering Driveable at full height Dual front wheel electric brakes Dual front wheel sealed AC electric drive motors (E-Drive) Electric brake release (E-Drive) On board diagnostic system with battery charge indicator Pothole protection Rear fork pockets Solid non-marking tires Tech Pro Link connector			V	V
Lift Connect Telematics  Lift Connect with Access Manager upgrade  Lift Guard White Noise Alarm  Lift Tools Spill Guard (E-Drive)  Auxiliary platform lowering  Driveable at full height  Dual front wheel electric brakes  Dual front wheel sealed AC electric drive motors (E-Drive)  Electric brake release (E-Drive)  On board diagnostic system with battery charge indicator  Pothole protection  Rear fork pockets  Solid non-marking tires  Tech Pro Link connector			_	
Lift Connect with Access Manager upgrade  Lift Guard White Noise Alarm  Lift Tools Spill Guard (E-Drive)  Auxiliary platform lowering  Driveable at full height  Dual front wheel electric brakes  Dual front wheel sealed AC electric drive motors (E-Drive)  Electric brake release (E-Drive)  On board diagnostic system with battery charge indicator  Pothole protection  Rear fork pockets  Solid non-marking tires  Tech Pro Link connector		SmartLink dual zone control system	V	~
Lift Guard White Noise Alarm  Lift Tools Spill Guard (E-Drive)  Auxiliary platform lowering  Driveable at full height  Dual front wheel electric brakes  Dual front wheel sealed AC electric drive motors (E-Drive)  Electric brake release (E-Drive)  On board diagnostic system with battery charge indicator  Pothole protection  Rear fork pockets  Solid non-marking tires  Tech Pro Link connector			0	0
Lift Tools Spill Guard (E-Drive)  Auxiliary platform lowering Driveable at full height Dual front wheel electric brakes Dual front wheel sealed AC electric drive motors (E-Drive) Electric brake release (E-Drive) On board diagnostic system with battery charge indicator Pothole protection Rear fork pockets Solid non-marking tires Tech Pro Link connector		Lift Connect with Access Manager upgrade		
Auxiliary platform lowering Driveable at full height Dual front wheel electric brakes Dual front wheel sealed AC electric drive motors (E-Drive) Electric brake release (E-Drive) On board diagnostic system with battery charge indicator Pothole protection Rear fork pockets Solid non-marking tires Tech Pro Link connector		Lift Guard White Noise Alarm	100	
Driveable at full height Dual front wheel electric brakes Dual front wheel sealed AC electric drive motors (E-Drive) Electric brake release (E-Drive) On board diagnostic system with battery charge indicator Pothole protection Rear fork pockets Solid non-marking tires Tech Pro Link connector				0
Dual front wheel electric brakes  Dual front wheel sealed AC electric drive motors (E-Drive)  Electric brake release (E-Drive)  On board diagnostic system with battery charge indicator  Pothole protection  Rear fork pockets  Solid non-marking tires  Tech Pro Link connector			V	V
On board diagnostic system with battery charge indicator  Pothole protection  Rear fork pockets  Solid non-marking tires  Tech Pro Link connector			V	
On board diagnostic system with battery charge indicator  Pothole protection  Rear fork pockets  Solid non-marking tires  Tech Pro Link connector	<u>Si</u>		_	
On board diagnostic system with battery charge indicator  Pothole protection  Rear fork pockets  Solid non-marking tires  Tech Pro Link connector	Chas			
Pothole protection  Rear fork pockets  Solid non-marking tires  Tech Pro Link connector			V	V
Rear fork pockets  Solid non-marking tires  Tech Pro Link connector			-	
Solid non-marking tires  Tech Pro Link connector				
Tech Pro Link connector			_	
Tie-down and lifting points				
		Tie-down and lifting points	V	V

■ S Standard
■ S+ Standard +
■ BtO Build to Order

✓ Standard Features
O Options







**Compact Footprint** 

Lightweight

E-Drive



#### Genie Genuine Accessories(1)

- Lift Tools Productivity Tools
- Lift Connect Telematics
- Tech Pro Link Handheld Device
- (1) More accessories available from Genie Genuine Parts.

Product specifications are subject to change without notice or obligation. Photographs and/or drawings herein are for illustrative purposes only. Refer to the appropriate Operator's Manual for instructions on proper equipment use. Failure to follow instructions in the Operator's Manual may result in serious injury or death. The only warranty applicable to our equipment is the standard written warranty applicable to the particular product and sale and we make no other warranty, express or implied. Products and services listed may be trademarks, service marks or trade names of Terex Corporation and/or their subsidiaries in the USA and many other countries. Terex, Genie, Quality By Design, Xtra Capacity, Lift Power, Lift Guard, Lift Tools, Lift Connect and Tech Pro Link are registered trademarks of Terex Corporation or its subsidiaries.

